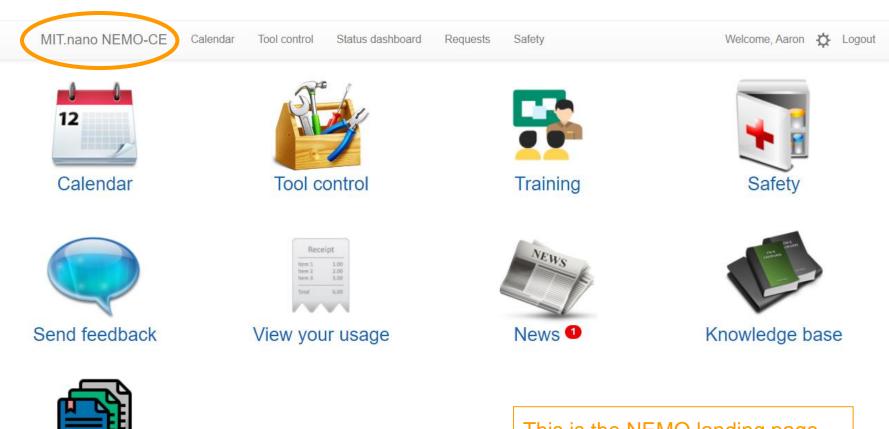
NEMO Quick Start

For Users

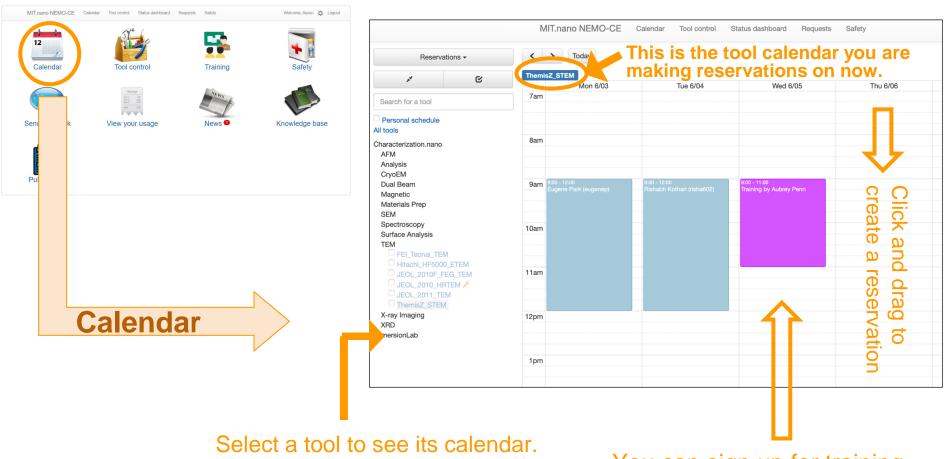
NEMO Landing Page

Publications



This is the NEMO landing page. You can always return by clicking on the link at the top left.

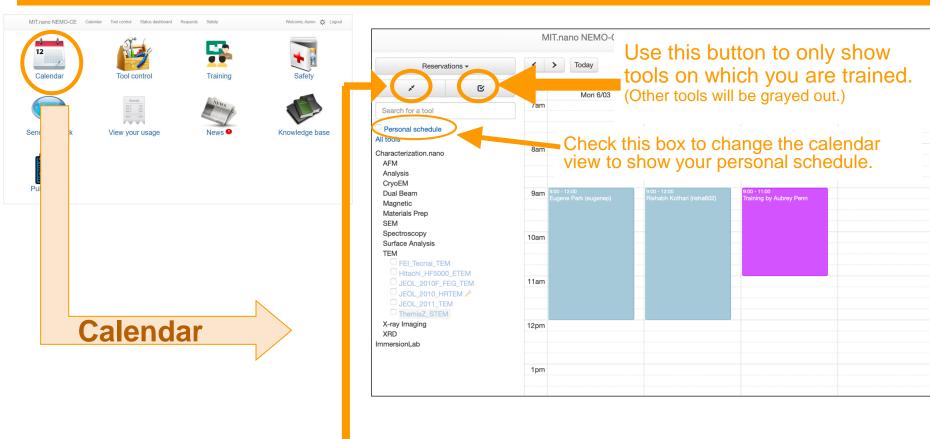
NEMO Calendar - Reservations and sign-ups



(Use the checkboxes to select multiple tools and see their calendars overlaid together.)

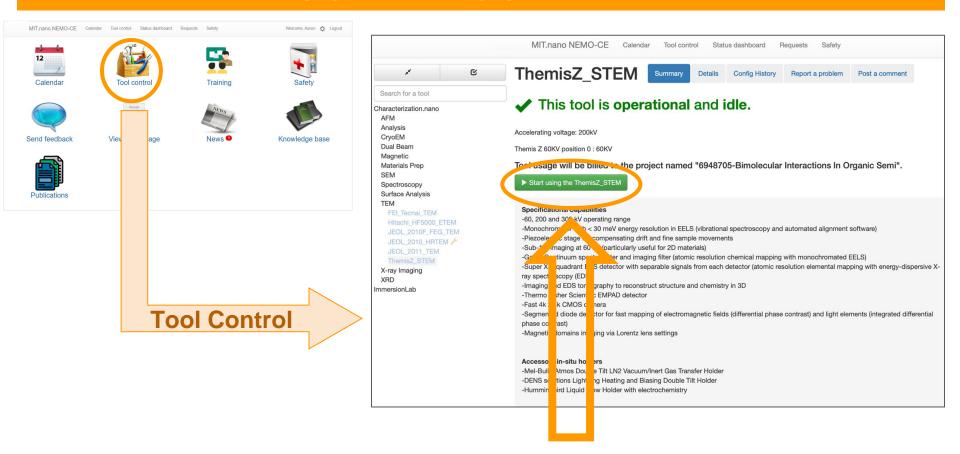
You can sign up for training events directly in the calendar as well as from the training section.

NEMO Calendar - Reservations and sign-ups



Use this button to quickly expand or collapse the entire tool tree view.

NEMO Tool Control - Engage and disengage tools

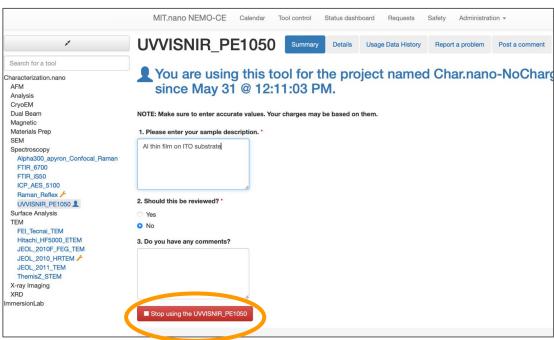


Click to engage and use the tool.

(If you have more than one cost object, you will be prompted to choose one first before the green button will show up.)

NEMO Tool Control - Engage and disengage tools



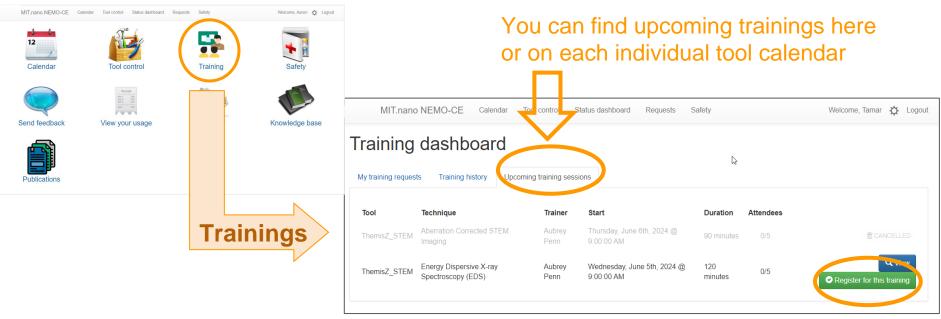




Click to disengage.

(You will need to fill out any required questions first to enable the red button.)

NEMO Trainings - Find and manage your training sessions

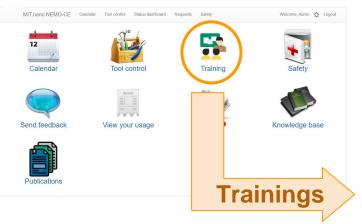




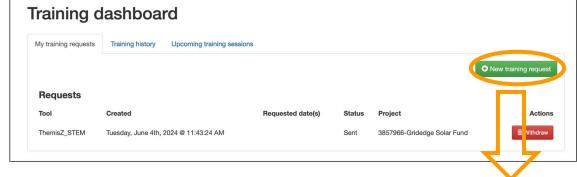
Click to register for specific training sessions

(You can also sign up via the calendar)

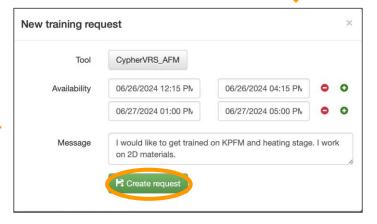
NEMO Trainings - Find and manage your training sessions



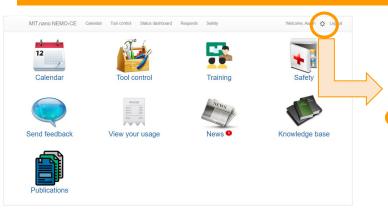
If you don't see an upcoming group training, you can send a training request to the tool owner.



Include your availability in your request.
Include details about what you want to do.



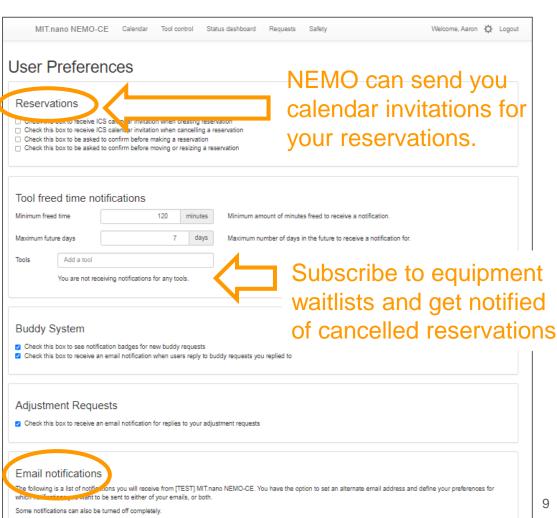
NEMO User Preferences - Choose your notifications



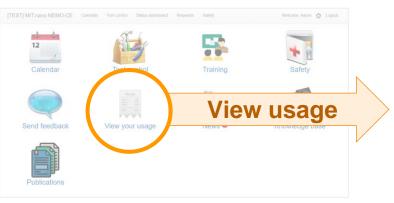
Setting Your User Preferences

Choose what email notifications you wish to receive from NEMO.





NEMO User Requests - Making Adjustment Requests from your Usage History



Forgot to disengage? Make an adjustment

Make an adjustment request, specifying the actual time you finished using the tool/instrument.

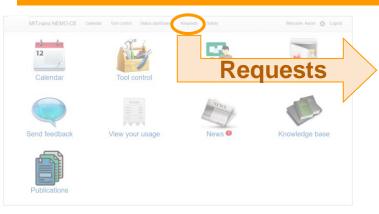
NEMO is designed to send out reminders to disengage if the instrument is still engaged past your reserved time.

Select month	August, 2024 🗸			
or from	08/01/2024	to	08/31/2024	
nis data is provided for informa ther adjustments/discounts mi	ght not be included in thi	s information.	© Update	Þ
Usage his data is provided for informa ther adjustments/discounts mit djustment requests can be mad	tional purposes and uses ght not be included in thi	s information.		t _{\$}
Project Usage his data is provided for informather adjustments/discounts mighter adjustment requests can be made of the control of the cont	tional purposes and uses ght not be included in thi de for charges ending afte	s information.		l⊋ I≈ Request an adjustmen

Select the usage event you need to adjust, and your request will be sent to the relevant staff (i.e., tool owner) for approval.

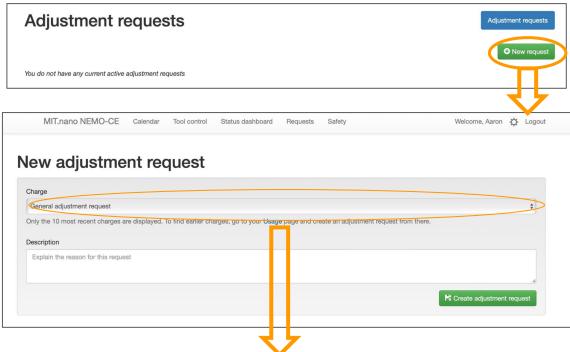
All adjustment requests must be made by 5pm of the last day of the current month. Once the monthly billing is closed no adjustment request will be accepted.

NEMO User Requests – Another way to make Adjustment Requests



Reminder:

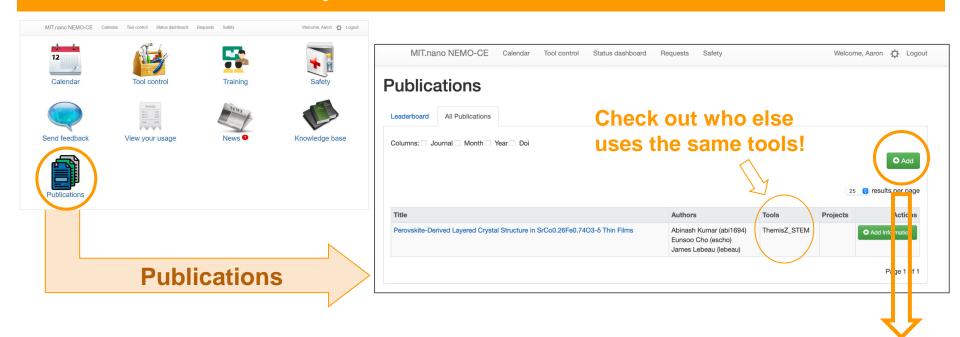
Once the monthly billing is closed, adjustment requests can no longer be processed in NEMO.



The drop down menu will display the 10 most recent charges associated with your account.

Be sure to select the specific charge to ensure your request goes to the relevant staff, or else approval may be delayed.

NEMO Publications - Add yours to the database!



Add your publications simply by entering the DOI.

Create publication	
Search Publication By DOI	Q Search

Adding to the database of publications of work that utilized MIT.nano shared facilities is helpful in many ways, including in applying for funding to bring in new tools and instruments!